## Synthesis, Characterization, Antimicrobial Studies of Certain Triazole Containing S-Triazine Derived Compound

Dr.Kokila N. Sarmah\*, Talha V.Patel.

\*Selection Grade Lecturer, Department of chemistry, Shree Jayendrapuri Arts & Science College, Bharuch-392002. Research Student under the guidance of Dr. Kokila N. Sarmah. Worked at Shree Jayendrapuri Arts & Science College, Bharuch. Gujarat, India-392002. talha.patel9@gmail.com

#### Abstract

Some new substituted 1,3,5 triazine with 1,2,4 triazole and substituted urea/thiourea were synthesized and evaluated for their *in vitro* antimicrobial activity against Gram positive and Gram negative strains using a microdilution procedure. Synthesized compounds **1a to 1i** prove to be effective with MIC (mg ml<sup>-1</sup>), among them **1c**, **1e**, **1g** showed excellent activity against a panel of microorganisms. The newly synthesized compounds were characterized using **IR**, <sup>1</sup>**H-NMR** and elemental analysis.

Keywords :- 1,2,4 Triazole, Substituted urea/thiourea, Cyanuric chloride and Antimicrobial activity.

#### Introduction:-

s-Triazine derivatives represent an important class of compounds due to their potential to be biologically active. They are known to be anti-protozoals<sup>[1]</sup>, anticancer agents<sup>[2]</sup>, estrogen receptor modulators<sup>[3]</sup>, antimalarials<sup>[4]</sup>, cyclin-dependent kinase modulators<sup>[5]</sup>, and antimicrobials<sup>[6]</sup>. Cyanuric chloride, an inexpensive, easily available reagent, of low toxicity and less corrosive than other similar reactants, has been widely used in organic reactions<sup>[7]</sup>. In the present research, we wish to describe a simple and efficient protocol for the rapid preparation of *1-(4-(3-(4-METHOXYPHENYL)THIOUREIDO)-6-(1H-1,2,4-TRIAZOL-1-YL)-1,3,5-TRIAZINE-2-YL)-3-PHENYLUREA* at different temperature conditions. To the best of our knowledge, there are no reports on three-component coupling of triazole, substituted urea and thiourea to produce a title compound. An important class of compounds having anticancer, antitumor, antiviral and antifungal activity consists of substituted s-triazine

derivatives. These compounds have been used in the treatment of depression and hence gained considerable significance. These are valuable bases for estrogen receptor modulators <sup>[8]</sup> and also used as bridging agents to synthesize herbicides and in the production of drugs or polymers<sup>[9]</sup>.

1,3,5-Triazine derivatives<sup>[10]</sup>have displayed a broad range of biological activities including cytotoxic activities<sup>[11-13]</sup>, antiangiogenic activity by targeting either VEGF-R2 (KDR)<sup>[14]</sup>or direct modulation of Tie-2 tyrosine kinase phosphorylation<sup>[15]</sup>, antiparasitic activities<sup>[16,17]</sup>, and glucocerebrosidase inhibition with potential as chemical chaperones for Gaucher disease<sup>[18]</sup>. Cyanuric chloride derivatives have been studied for decades, especially its amino derivatives. It is generally accepted that the first chlorine of cyanuric chloride can be easily

## Chemistry and Materials Research

## ISSN 2224- 3224 (Print) ISSN 2225- 0956 (Online) Vol 1, No.2, 2011

substituted by NH2-group at 0–5 °C, the second one at 30–50 °C, and the third one typically above 80 °C, which depends on the activity of amine nucleophiles<sup>[19]</sup>.

1,2,4 – Triazole have wide range of biological activities such as anti bacterial<sup>[20]</sup>, anti caner<sup>[21]</sup>, anti tubercular<sup>[22]</sup>, anti HIV<sup>[23]</sup> and anti depressant activity, anti tumer<sup>[24]</sup> and anti viral<sup>[24]</sup> activity, anti hypertensive<sup>[25]</sup> activity, analgesic and anti inflammatory<sup>[26]</sup> activity.

Thiourea derivatives possess antibacterial <sup>[27]</sup>, hypnotic antitubercular and possible anticonvulsant activities. It also represent a new class of human immuno deficiency virus type (HIV-1), non-nucleoside reverse transcriptase (NNRT) inhibitors <sup>[28]</sup>, found as antagonist <sup>[29]</sup>, and high density lipoprotein (HDL) elevating agents <sup>[30]</sup>. Over the last few years, the thiourea moiety has been of interest to design molecules as receptor antagonists, as natural product mimics or as synthetic intermediates to amidines or guanidines.<sup>[31]</sup> Thiourea not only confers antibacterial, antitubercular or antileprotic activity, but has also been reported to possess antifungal as well as antiviral properties.<sup>[32]</sup>

Urea derivatives are reported to possess antibacterial<sup>[33]</sup>, antimicrobial antifungal, anticancer<sup>[34]</sup> and anticonvulsant<sup>[35]</sup> activities. Urea derivatives possess wide therapeutic activities such as antithyroidal<sup>[36]</sup>, hypnotic and anesthetic<sup>[37]</sup>, antibacterial<sup>[38]</sup>, diuretic<sup>[39]</sup> and anthelmintics.

We planned to undertake the synthesis and characterization of some triazine derivatives carrying the above biodynamic heterocyclic systems with the hope to achieve enhanced biological activity.

#### **Experimental:-**

#### General

All the melting points were taken in open capillaries tube and are uncorrected. The purity of compounds was checked routinely by TLC (0.5 mm thickness)Using silica gel – G coated Al – plates (Merck) and spots were visualized by exposing the dry plates in iodine vapours. IR spectra were recorded on FTIR spectrophotometer using KBr or Nujol technique.<sup>1</sup>H NMR spectra on a Varian 400 FT MHz NMR instrument at using CDCl<sub>3</sub> or DMSO-d<sub>6</sub> as solvent and TMS as internal reference.

OF

Scheme:-

#### STEP-1

## PREPARATION

## 1-(4,6-DICHLORO-1,3,5-TRIAZIN-2-YL)-3-(4-

#### **METHOXYPHENYL)THIOUREA: (A)**

To a stirred solution of cyanuric chloride (0.1 mole, 18.4 g.) in acetone (100 ml) at  $0.5^{\circ}$ C, the solution of 1–(4-methoxyphenyl)thiourea (0.1 mole,17.3g) in acetone (45 ml) was added and pH being maintained neutral by the addition of 10% sodium bi-carbonate solution from time to time as per requirement of reaction condition. The stirring was continued at  $0.5^{\circ}$ C for 2 hours. After the completion of reaction the stirring was stopped and the solution was treated with crushed ice. The solid product obtained was filtered and dried. The crude product was purified by crystallization from absolute alcohol to get title compound.

## STEP-2

# PREPARATION OF 1-(4-CHLORO-6-(1 H-1,2,4-TRIAZOL-1-YL)-1,3,5-TRIAZINE-2-YL)-3-(4-METHOXYPHENYL) THIOUREA : (B)

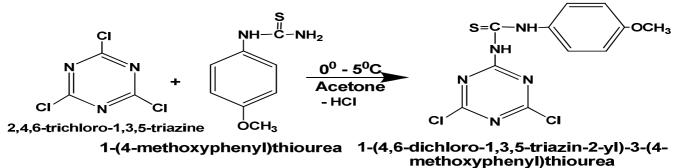
To a stirred solution of (A) (0.1 mole, 33.0 g) in acetone (100 ml) was added, the solution of 1,2,4 triazole (0.1 mole, 6.9 g) in acetone (25 ml) was added drop wise maintaining the temperature at 40°C, the pH being maintained neutral by the addition of 10% sodium bi-carbonate solution from time to time as per requirement of reaction condition. The temperature was gradually raised to  $45^{\circ}$ C during three hours. After the completion of reaction, the resultant content was poured into ice-cold water. The solid product obtained was filtered and dried. The crude product was purified by crystallization from absolute alcohol to get the title compound.

#### STEP-3

#### **PREPARATION OF FINAL COMPOUND:-**

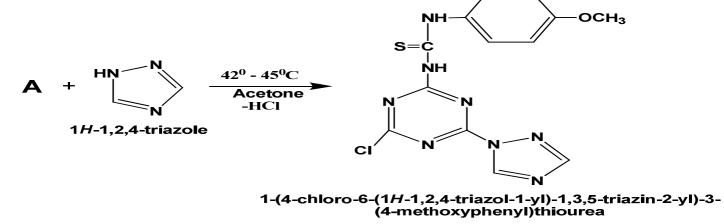
A mixture of (B) (0.01 mole, 3.62 g) and aryl urea (0.01 mole) in DMF (20ml) was refluxed in oil bath. The temperature was gradually raised to  $80-100^{\circ}$ C during four hours, the pH being maintained neutral by the addition of 10% sodium bi-carbonate solution from time to time as per requirement of reaction condition. After the completion of reaction, add little charcoal in R.B.F. and then filter it into cold water. The solid product obtained was filtered and dried. The crude product was purified by recrystallization from absolute alcohol. Prepare all derivatives by this method. Analytical data are given below.

### ROUTE OF SYNTHESIS :-STEP-1



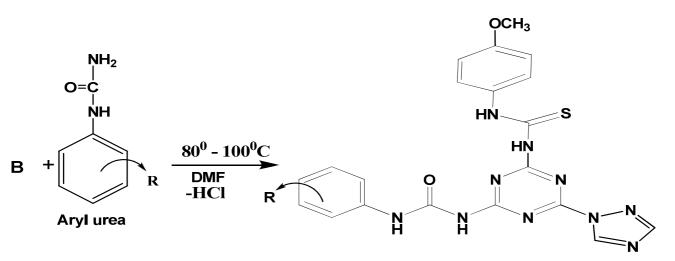
[A]

STEP-2



[B]

STEP-3



1-(4-(3-(4-methoxyphenyl)thioureido)-6-(1*H*-1,2,4-triazol-1yl)-1,3,5-triazin-2-yl)-3-phenylurea

WHERE R = given in below table.

Table 1 I hysical data of synthesized compounds						
Sr. No. R		Mol. Formula	Mol. Weight	M.P. <sup>o</sup> C	Yield %	
1a	Н	$C_{20}H_{18}N_{10}O_2S$	462.49	120 <sup>0</sup>	60	
1b	2-OCH <sub>3</sub>	$C_{21}H_{20}N_{10}O_3S$	492.51	122 °	61	
1c	4-CH <sub>3</sub>	$C_{21}H_{20}N_{10}O_2S$	476.51	190 <sup>o</sup>	59	
1d	4-C1	C <sub>20</sub> H <sub>17</sub> ClN <sub>10</sub> O <sub>2</sub> S	496.93	220 °	74	
1e	4-OCH <sub>3</sub>	$C_{21}H_{20}N_{10}O_3S$	492.51	140 <sup>o</sup>	59	
1f	2-CH <sub>3</sub>	$C_{21}H_{20}N_{10}O_2S$	476.51	140 <sup>o</sup>	58	
1g	2-Cl	C <sub>20</sub> H <sub>17</sub> ClN <sub>10</sub> O <sub>2</sub> S	496.93	135 °	62	
1h	4-Br	C <sub>20</sub> H <sub>17</sub> BrN <sub>10</sub> O <sub>2</sub> S	541.38	180 <sup>0</sup>	60	
1i	4-F	$C_{20}H_{17}FN_{10}O_2S$	480.48	175 <sup>o</sup>	65	

Fable	1	Physical	data	of	synthesized	compounds:
Lanc		1 II y sical	uata	UI.	Synthesizeu	compounds.

**Compound (1a):** Yield: 60%; m.p. 120<sup>0</sup>C (dec.); **IR (KBr,cm<sup>-1</sup>) :** 798 cm<sup>-1</sup>

 $(-C=N- s-triazine) 818.47 cm^{-1}(1,4 Di sub. in benzene) 1416.15 cm^{-1}(>N-,3^{0} amine) 1548.50 cm^{-1}(-NH- def) 1656.15 cm^{-1}(-C=O-) 3290.15 cm^{-1}(-NH-str) 2800.50 cm^{-1}(-OCH_3 str) 1170.64 cm^{-1}(-C=S-)1023.14 cm^{-1}(-N-N-str) ^{1}H-NMR: \delta 8.90(s,2H,-CONH), 10.30(s,2H,-CSNH), 3.64(s,3H, -OCH_3), 7.20-7.98 (m,11H, Ar-H).$ 

**Compound (1b):** Yield: 61%; m.p.  $122^{0}$ C (dec.); **IR (KBr,cm<sup>-1</sup>):** 801 cm<sup>-1</sup> (-C=N- s-triazine) 819.25 cm<sup>-1</sup> (1,4 Di sub. in benzene) 1410.98 cm<sup>-1</sup> (>N-,3<sup>0</sup> amine)1562.70cm<sup>-1</sup> (-NH-def)1643.16 cm<sup>-1</sup> (-C=O-) 3311.16 cm<sup>-1</sup> (-NH-str)2916.48 cm<sup>-1</sup> (-OCH<sub>3</sub> str)1177.34cm<sup>-1</sup> (-C=S-)1033.34 cm<sup>-1</sup> (-N-N-str) **<sup>1</sup>H-NMR:\delta** 8.64(s,2H,-CONH) 10.22(s,2H,-CSNH),3.69(s,6H, -OCH<sub>3</sub>)7.40-7.78 (m,10H, Ar-H).

## **Compound (1c):** Yield: 59%; m.p. 190<sup>0</sup>C (dec.); **IR (KBr,cm<sup>-1</sup>) :** 783.07 cm<sup>-1</sup>

 $(-C=N- s-triazine) 821.07 cm^{-1}(1,4 Di sub. in benzene) 1410.98 cm^{-1}(>N-,3^{0} amine) 1596.6 cm^{-1}(-NH-def) 1643.16cm^{-1}(-C=O-) 3311.16 cm^{-1}(-NH-str) 2916.48 cm^{-1}(-OCH_3 str) 1177.34 cm^{-1}(-C=S-) 1308.20 cm^{-1}(-C-CH_3 str) 1033.34 cm^{-1}(-N-N-str)$ **<sup>1</sup>H-NMR:** $8.55(s,2H,-CONH) 10.10(s,2H,-CSNH),3.71(s,3H, -OCH_3) 3.74(s,3H,C-CH_3) 7.32-7.66 (m,10H, Ar-H).$ 

## **Compound (1d):** Yield: 74%; m.p. 220<sup>o</sup>C (dec.); **IR (KBr,cm<sup>-1</sup>) :** 795 cm<sup>-1</sup>

 $(-C=N- s-triazine) 816.34 cm^{-1}(1,4 Di sub. in benzene) 1418.09 cm^{-1}(>N-,3^{0} amine) 1559.90 cm^{-1}(-NH-def) 1638.80 cm^{-1}(-C=O-) 3330.30 cm^{-1}(-NH-str) 2890.50 cm^{-1}(-OCH_{3} str) 1180.80 cm^{-1}(-C=S-)707 cm^{-1}(-C-Cl-str) 1029.34 cm^{-1}(-N-N-str)$ **<sup>1</sup>H-NMR:** $8.64(s,2H,-CONH) 10.22(s,2H,-CSNH), 3.69(s,3H, -OCH_{3})7.40-7.78 (m,10H, Ar-H).$ 

## **Compound (1e):** Yield: 59%; m.p. 140<sup>o</sup>C (dec.); **IR (KBr,cm<sup>-1</sup>) :** 804 cm<sup>-1</sup>

 $(-C=N- s-triazine) 812.40 cm^{-1}(1,4 Di sub. in benzene) 1416.30 cm^{-1}(>N-,3^{0} amine) 1569.70 cm^{-1}(-NH-def) 1651.60 cm^{-1}(-C=O-) 3334.11 cm^{-1}(-NH-str) 2930.30 cm^{-1}(-OCH_{3} str) 1169.64 cm^{-1}(-C=S-) 1028.71 cm^{-1}(-N-N-str)$ **^{1}H-NMR: \delta** $8.90(s,2H,-CONH) 10.90(s,2H,-CSNH), 3.80(s,6H, -OCH_{3}) 7.50-8.18 (m,10H, Ar-H).$ 

## **Compound (1f):** Yield: 58%; m.p. 140<sup>0</sup>C (dec.); **IR (KBr,cm<sup>-1</sup>) :** 795.65 cm<sup>-1</sup>

 $(-C=N- s-triazine) 819.40 cm^{-1}(1,4 Di sub. in benzene) 1418.30 cm^{-1}(>N-,3^{0} amine) 1584.20 cm^{-1}(-NH-def) 1637.60 cm^{-1}(-C=O-) 3320.65 cm^{-1}(-NH-str) 2898.28 cm^{-1}(-OCH_{3} str) 1169.70 cm^{-1}(-C=S-) 1316.60 cm^{-1}(-C-CH_{3} str) 1040.85 cm^{-1}(-N-N-str)$ **<sup>1</sup>H-NMR:** $8.60(s,2H,-CONH) 9.95(s,2H,-CSNH),3.66(s,3H, - OCH_{3}) 3.60(s,3H,C-CH_{3}) 7.22-7.90 (m,10H, Ar-H).$ 

Sr.No

&

**Compound (1g):** Yield: 62%; m.p. 135<sup>0</sup>C (dec.); **IR (KBr,cm<sup>-1</sup>) :** 789.30 cm<sup>-1</sup>

 $(-C=N- s-triazine) 825.30 cm^{-1}(1,4 Di sub. in benzene) 1430.10 cm^{-1}(>N-,3^{0} amine) 1565.60 cm^{-1}(-NH-def) 1650.70 cm^{-1}(-C=O-) 3310.80 cm^{-1}(-NH-str) 2900.50 cm^{-1}(-OCH_{3} str) 1170.60 cm^{-1}(-C=S-) 717 cm^{-1}(-C-Cl-str) 1036.74 cm^{-1}(-N-N-str)$ **<sup>1</sup>H-NMR:** $8.70(s,2H,-CONH) 10.29(s,2H,-CSNH),3.75(s,3H, -OCH_{3}) 7.50-7.84 (m,10H, Ar-H).$ 

**Compound (1h):** Yield: 60%; m.p.  $180^{\circ}$ C (dec.); **IR (KBr,cm<sup>-1</sup>):** 797.40 cm<sup>-1</sup> (-C=N- s-triazine) 829.90 cm<sup>-1</sup> (1,4 Di sub. in benzene) 1420.10 cm<sup>-1</sup>(>N-,3<sup>o</sup> amine)1560.50cm<sup>-1</sup> (-NH-def)1654.90 cm<sup>-1</sup> (-C=O-) 33170.55 cm<sup>-1</sup>(-NH-str)2920.45 cm<sup>-1</sup> (-OCH<sub>3</sub> str) 1162.70cm<sup>-1</sup>(-C=S-)692 cm<sup>-1</sup>(-C-Br-str) 1028.47 cm<sup>-1</sup> (-N-N-str) <sup>1</sup>H-NMR: $\delta$  8.67(s,2H,-CONH) 10.75(s,2H,-CSNH),3.66(s,3H,-OCH<sub>3</sub>)7.42-7.74(m,10H, Ar-H).

**Compound (1i):** Yield: 65%; m.p.  $175^{0}$ C (dec.); **IR (KBr,cm<sup>-1</sup>) :** 790.30 cm<sup>-1</sup> (-C=N- s-triazine) 820.40 cm<sup>-1</sup>(1,4 Di sub. in benzene) 1435.10 cm<sup>-1</sup>(>N-,3<sup>0</sup> amine)1561.50 cm<sup>-1</sup>(-NH-def)1642.60 cm<sup>-1</sup> (-C=O-) 3300.75 cm<sup>-1</sup>(-NH-str)2914.50 cm<sup>-1</sup> (-OCH<sub>3</sub> str)1160.60cm<sup>-1</sup>(-C=S-)1055 cm<sup>-1</sup>(-C-F-str) 1040.10 cm<sup>-1</sup> (-N-N-str) <sup>1</sup>**H-NMR:** $\delta$  8.75(s,2H,-CONH) 10.40(s,2H,-CSNH),3.85(s,3H, -OCH<sub>3</sub>)7.70-7.94 (m,10H, Ar-H).

#### **Antimicrobial Activity**

For the testing antimicrobial activity various microorganism were used for the study. The **broth dilution** method was used for this study. Following general procedure is adopted<sup>[40]</sup>. The antimicrobial activity of all the compounds was studies at 1000 ppm concentration *in vitro*. The different types of microorganism used were some gram negative bacteria [*Escherichia coli, Pseudomonas aeruginosa*], gram positive bacteria [*Bacillus subtilis, Staphylococcus aureus*] and fungus [*Candida albicans*].

80% DMSO are used as solvent to dissolve compound 1a to 1i to  $10(\mu g/ml)$ .

#### **Conclusions:-**

A series of cyanuric chloride derivatives were prepared and tested for their *in vitro* antibacterial activity against the four strains of bacteria (gram +ve, gram –ve). Three compounds of the obtained series showed high *in vitro* antimicrobial activity. Compound (**1c,1e,1g**) showed excellent activity against *Staphylococcus aureus*. Whereas compound 1c has excellent activity against *B. subtilis*, *P. aeruginosa*, *C. albicans*.

			Gram positive bacteria		Gram negative bacteria		Fungus
		R	S. aureus	B. subtilis	E. coli	P. aeruginosa	C. albicans
1.	1a	Н	125-250	250-500	125-250	125-250	125-250
2.	1b	2-OCH <sub>3</sub>	125-250	125-250	125-250	250-500	125-250
3.	1c	4-CH <sub>3</sub>	125-250	31.25-62.5	125-250	31.25-62.5	31.25-62.5
4.	1d	4-Cl	125-250	250-500	125-250	125-250	125-250
5.	1e	4-OCH <sub>3</sub>	62.5-125	125-250	125-250	125-250	125-250
6.	1f	2-CH <sub>3</sub>	125-250	125-250	125-250	125-250	125-250
7.	1g	2-Cl	62.5-125	125-250	125-250	125-250	250-500
8.	1h	4-Br	125-250	125-250	125-250	125-250	250-500
9.	1i	4-F	125-250	125-250	125-250	125-250	125-250
Ampi	icillin		250	100	100	100	
Nys	tatin						100

**Note:** The higher value in given range is MIC but practically we can find out exact value from the given range by using different dilutions.(by secondary screening).

## Acknowledgements:-

The authors are thankful to the Head of the Chemistry Department, Dr.N.M.Patel and Dr.M.P.Peerzada, Shree jayendrapuri Arts & Science College, Bharuch.The authors also express their sincere thanks to the COE, Vapi for spectral analysis and Advance laboratory, bharuch for giving facility to work antimicrobial screening.

1) Balini, A., Bueno, G.J., Stewart, M.L., Yardley, V., Brun, R., Barrett, P.M. **2005**. J. Med. Chem. 48, 5570–5579.

- Menicagli, R., Samaritani, S., Signore, G., Vaglini, F., Via, L.D., 2004. J. Med. Chem. 47,4649–4652
- 3) Henke, B.R., Consler, T.G., Go, N., Hale, R.L., Hohman, **2002**. J. Med. Chem. 45, 5492–5505.
- 4) Agarwal, A., Srivastava, K., Puri, S.K., Chauhan, P.M.S., 2005. Bioorg. Med. Chem. Lett. 15, 531–533.
- 5) Kuo, G.H., DeAngelis, A., Emanuel, S., Wang, A., Zhang, Y., Connolly, **2005**. J. Med. Chem. 48, 4535–4546.
- 6) Koc, Z.E., Bingol, H., Saf, A.O., Torlak, E., Coskum, A., **2010**. J. Hazard. Mater. 183, 251–255.
- 7) Wei Lin Li<sup>a,\*</sup>, Qiu Yan Luo<sup>b</sup>, Fu Lin Yan<sup>a</sup> Elsevier Chinese Chemical Letters 22 **2011**,811–814
- 8) K. Sirivinas, U. Sirivinas, R. Jayathirtha, Bioorg. Med. Chem. Lett. 15,2005,1121– 1123, doi:10.1016/j.bmcl.2004.12.020.
- 9) D.P. Hoog, P. Gamez, W.L. Dressen, J. Reedijk, 43, **2002**,6783–6786, doi:10.1016/S0040-4039(02)01498-3.

10) For a review on applications of cyanuric chloride in organic synthesis, see:G. Blotny Tetrahedron 62,**2006**, 9507–9522.

- 11) H.-S. Moon, E.M. Jacobson, S.M. Khersonsky, M.R. Luzung, J. Am. Chem. Soc.124, 2002, 11608–11609.
- 12) R. Menicagli, S. Samaritani, G. Signore, F. Vaglini, L. Dalla Via, J. Med. Chem. 47,2004, 4649–4652.
- 13) S. Mandal, G. Be'rube', E. Asselin, I. Mohammad, Bioorg. Med. Chem. Lett. 17 ,2007,4955–4960.
- 14) N. Baindur, N. Chadha, B.M. Brandt, D. Asgari, R.J. Patch, J. Med. Chem. 48, 2005, 1717–1720.
- 15) B.L. Hodous, S.D. Geuns-Meyer, P.E. Hughes, J. Med. Chem. 50, 2007, 611-626.
- 16) A. Agarwal, K. Srivastava, S.K. Puri, P.M.S. Chauhan, Bioorg. Med. Chem. Lett. 15,2005, 531–533.
- 17) A. Baliani, G.J. Bueno, M.L. Stewart, V. Yardley, R. Brun, M.P. Barrett, I.H. Gilbert, J. Med. Chem. 48, 2005, 5570–5579.
- 18) W. Huang, W. Zheng, D.J. Urban, J. Inglese, Bioorg. Med. Chem. Lett. 17, 2007, 5783–5789.
- 19) Weihong Qiaoa<sup>a\*</sup>, Jing Li<sup>a</sup>, Huan Peng<sup>a</sup>, Youyi Zhu<sup>b</sup>, Hongyan Cai<sup>b</sup>, Colloids and Surfaces A:
- Physicochem. Eng. Aspects 384, **2011**, 612–617.
- 20) Nisha Aggarwal a,b, Rajesh Kumar a,., Euro. J. Med. Chem., 46 4089, 2011.
- 21) Ahmed Kamal a,, S. Prabhakar a., Euro. J. Med. Chem., 46 3820, 2011.
- 22) Alessandro K. Jordão a, Plínio C. Sathler., Bioorganic & Medicinal Chemistry 19,5605 ,2011.
- 23) Fernando de C. da Silva a, Maria Cecilia., Euro. J. Med. Chem., 44 373,2009.
- 24) Yaseen A. Al-Soud a, Mohammad N., IL FARMACO 59 775,2004.
- 25) Anees A. Siddiqui a, Ravinesh Mishra a., Bioorganic & Medicinal Chemistry Letters 21 1023,2011.
- 26) Anil M Manikraoa, Ravindra A Fursuleb., Ind. J. chem., 49B 1642, 2010.
- 27) Chikhalia K. H. and Desai K. R., Acta. Cienecia. Indica., XXIV C, 1998.
- 28) Campiani G., Fabbrini M. and Caccia S., J. Med. Chem., 305, 44, 2001.
- 29) Lee J. and Blamberg P. M., J. Med. Chem., 3116, 46, 2001.

- 30) Cappola C. M., Damon R. E, Biorg. and Med. Chem. Lett., 809, 15, 2005.
- 31) Schroeder D. C.; Chem. Rev. 1955, 55, 181.
- 32) Madan A.G.; Belg. Pat.; 613,154, 1962; C. A. 1963, 58, 474f.
- 33) Nagaprasada Rao. L. and Shankar Reddy B., Ind. J. Chem., 817, 40(B), 2001.
- 34) Hamby J. M., Grohar P. J. and Dohetry A. M., J. Med. Chem., 1915, 44, 2001.
- 35) Paria M. R., Miskell L. and Tylor C. P., J. Med. Chem., 854, 33, 1990.
- 36) Guha S.S.; Pathak K.K.; J. Ind. Chem. Soc. 1950, 27, 535.
- 37) Trivedi J.J.; J. Ind. Chem. Soc. 1966, 33, 786.
- 38) Pathak M.M.; Desai.K.R.; J. Ind. Chem. Soc. 1984, 61, 814.
- 39) Christer S.Noréen R.Engelhardt P.Vrang L.Sahlberg C. Bioorg. Med. Chem. Lett. 1998, 8, 1511.
- 40) Dr. Hancock, www.cmdr.ubc.ca/bobh

This academic article was published by The International Institute for Science, Technology and Education (IISTE). The IISTE is a pioneer in the Open Access Publishing service based in the U.S. and Europe. The aim of the institute is Accelerating Global Knowledge Sharing.

More information about the publisher can be found in the IISTE's homepage: <u>http://www.iiste.org</u>

The IISTE is currently hosting more than 30 peer-reviewed academic journals and collaborating with academic institutions around the world. **Prospective authors of IISTE journals can find the submission instruction on the following page:** <u>http://www.iiste.org/Journals/</u>

The IISTE editorial team promises to the review and publish all the qualified submissions in a fast manner. All the journals articles are available online to the readers all over the world without financial, legal, or technical barriers other than those inseparable from gaining access to the internet itself. Printed version of the journals is also available upon request of readers and authors.

## **IISTE Knowledge Sharing Partners**

EBSCO, Index Copernicus, Ulrich's Periodicals Directory, JournalTOCS, PKP Open Archives Harvester, Bielefeld Academic Search Engine, Elektronische Zeitschriftenbibliothek EZB, Open J-Gate, OCLC WorldCat, Universe Digtial Library, NewJour, Google Scholar

